

8-Port PoE Switch with 2

Gigabit Uplink









Key Features:

Ports: Provide 8*10/100Mbps PoE ports and 2 *1000Mbps Uplink
PoE Standard: IEEE802.3af/at Power over Ethernet (PoE) Compliant
Total Power: Total power budget of 100W and 30W for all singe PoE ports

Self-adaption: RJ45 port supports 10/100Mbps Auto MDI/MDIX **Extend Mode:** Extend PoE up to 250m on one single cable

Wide Application: Designed for Wifi AP and IP Security camera. VoIP etc

Surge protection: Protect the device from lighting surges and others electrical hazards

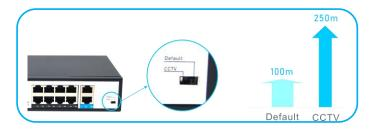
Considerate Design: Exquisite compact size with fanless design

Easy to use: Plug and play, No configuration required

Versatile PoE Port

Featuring 8* 10/100Mbps PoE ports which support IEEE802.3af/at standard and 2 * 1000Mbps Uplink ports. the Benchu Group PoE switch provides Maximun power budget of 100W and 30W for single PoE ports sepectively, allowing users to have several different Networking products configured





Flexible Extend Mode

With the extend mode, the PoE Switch Series is able to offer more flexible choices for long range transmission, extending the distance up to 250m, which is greatly helpful to bring better user experience.

Surge Protection Design

Reaching 6KV surge protection, the PoE ports owns the capacity to keep the PoE Switch from lightning strikes and other electrical surges, offering reliable performance even in some harsh environments.



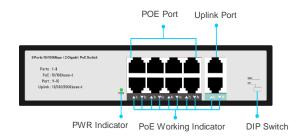
SP5200-8PFE2GE

8-Port PoE Switch with 2 Gigabit Uplink

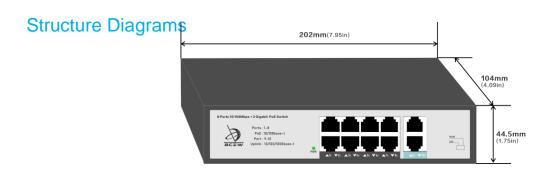
Technical Datasheet

Model	SP5200-8PFE2GE	
Hardware Specifications		
Network Connector	8 10/100BASE-T RJ45 auto MDI/MDIX ports 2 10/100/1000BASE-T RJ45 auto MDI/MDIX ports	
PoE Port	8 10/100Mbps POE PSE port	
LED indicators	Power Indicator: PWR(green). Network Indicator: Link(yellow) PoE Working Indicator: PoE(green)	
Switch Architecture	Store and Forward	
Transmission model	IEEE802.3X full-duplex and Backpressure half-duplex	
Switch Performance	Backplane bandwidth	7.6Gbps
	Packet forwarding rate	4.2Mpps
	MAC address	4k
Power requirement	AC100-240V 50/60Hz	
ESD Protection	6KV ESD	
Dimension(W×D×H)	202mm x 104mm x 44.5mm(7.95in x 4.09in x 1.75in)	
Weight	0.82Kg	
Power over Ethernet (PoE) Spec	ifications	
Network standard	IEEE802.3i 10 BASE-T IEEE802.3u 100 BASE-TX IEEE 802.3ab Gigabit 1000BASE-T IEEE802.3x Flow Control IEEE802.3af Power over Ethernet IEEE802.3at Power over Ethernet IEEE802.3az EEE	
PoE Standard	IEEE 802.3af Power over Ethernet/PSE IEEE 802.3at Power over Ethernet Plus/PSE	
FOE Standard	IEEE 802.3at Power over Ethernet Plus/PSE	
PoE Supply Type	IEEE 802.3at Power over Ethernet Plus/PSE 1/2(+), 3/6(-) End-span	
PoE Supply Type	1/2(+), 3/6(-) End-span Per Port 52V DC, 300mA. max. 15.4 watts (IEEE 802.3	
PoE Supply Type PoE Power Output	1/2(+), 3/6(-) End-span Per Port 52V DC, 300mA. max. 15.4 watts (IEEE 802.3 Per Port 52V DC, 600mA. max. 30 watts (IEEE 802.3a)	
PoE Supply Type PoE Power Output PoE Power budget	1/2(+), 3/6(-) End-span Per Port 52V DC, 300mA. max. 15.4 watts (IEEE 802.3 Per Port 52V DC, 600mA. max. 30 watts (IEEE 802.3a)	
PoE Supply Type PoE Power Output PoE Power budget Environment	1/2(+), 3/6(-) End-span Per Port 52V DC, 300mA. max. 15.4 watts (IEEE 802.3 Per Port 52V DC, 600mA. max. 30 watts (IEEE 802.3at 120W	ty: 5%~95%

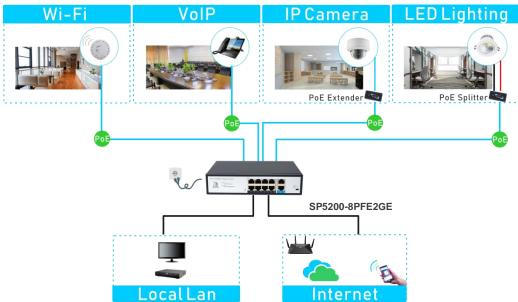
Interfaces







Applications



Ordering Information	
SP5200-8PFE2GE	8 Ports 10/100Mbps PoE switch with 2 Gigabit Uplink,6KV surge protection,IEEE802.3af/at

Email: sales@benchu-group.net