

8-Port 10/100/1000Mbps PoE

Switch with 2 Gigabit Uplink

 802.3at
 PoE
 UTP

 PoE+
 WatchDog
 Extend

 802.3af
 0, ⊙⊙ 0
 -250m-→



SP5200-8PGE1GE1GF

Key Features:

Ports: Provide 8*10/100/1000Mbps PoE ports and 1 *1000Mbps RJ45 and 1 Gigabit SFP Uplink
PoE Standard: IEEE802.3af/at Power over Ethernet (PoE) Compliant
Total Power: Total power budget of 120W and 30W for all singe PoE ports
Self-adaption: RJ45 port supports 10/100/1000Mbps Auto MDI/MDIX
Extend Mode: Extend PoE up to 250m on one single cable
Wide Application: Designed for Wifi AP and IP Security camera.VoIP etc
Surge protection: Protect the device from lighting surges and others electrical hazards
Considerate Design: Exquisite compact size with fanless design
Easy to use: Plug and play, No configuration required

Versatile PoE Port

Featuring 8* 10/100/1000Mbps PoE ports which support IEEE802.3af/at standard and 1 * 1000Mbps RJ45 and 1Gigabit SFP Uplink ports. the Benchu Group PoE switch provides Maximun power budget of 120W and 30W for single PoE ports sepectively,allowing users to have several different Networking products configured





Flexible Extend Mode

With the extend mode, the PoE Switch Series is able to offer more flexible choices for long range transmission, extending the distance up to 250m, which is greatly helpful to bring better user experience.

Surge Protection Design

Reaching 6KV surge protection, the PoE ports owns the capacity to keep the PoE Switch from lightning strikes and other electrical surges, offering more reliable performance even in some harsh environments.



8-Port 10/100/1000M PoE Switch with 1 1000M RJ45 and 1 Gigabit SFP Uplink

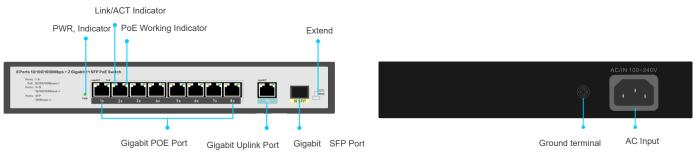
Technical Datasheet

Model	SP5200-8PGE1GE1GF		
Hardware Specifications			
Network Connector	8 10/100/1000BASE-T RJ45 auto MDI/MDIX ports 1 10/100/1000BASE-T RJ45 auto MDI/MDIX ports 1 1000BASE-X SFP		
PoE Port	8 10/100/1000Mbps POE PSE port		
LED indicators	Power Indicator: PWR(green). Network Indicator: Link(green). PoE Working Indicator: PoE(green)		
Switch Architecture	Store and Forward		
Transmission model	IEEE802.3X full-duplex and Backpressure half-duplex		
	Backplane bandwidth	24Gbps	
Switch Performance	Packet forwarding rate	14.88Mpps	
	MAC address	8k	
Power requirement	AC100-240V 50/60Hz		
ESD Protection	6KV ESD		
Dimension(W×D×H)	256mm x 160mm x 45mm(10.08in x 6.3in x 1.77in)		
Weight	1.5Kg		
Power over Ethernet (PoE) Spec	fications		
Network standard	IEEE802.3i 10 BASE-T IEEE802.3u 100 BASE-TX IEEE 802.3ab Gigabit 1000BASE-T IEEE802.3x Flow Control IEEE802.3af Power over Ethernet IEEE802.3at Power over Ethernet IEEE802.3az EEE		
PoE Standard	IEEE 802.3af Power over Ethernet/PSE IEEE 802.3at Power over Ethernet Plus/PSE		
PoE Supply Type	1/2(+), 3/6(-) End-span		
PoE Power Output	Per Port 52V DC, 300mA. max. 15.4 watts (IEEE 802.3af) Per Port 52V DC, 600mA. max. 30 watts (IEEE 802.3at)		
PoE Power budget	120W		
Environment			
Safety	FCC Part15 Class A,CE.RoHs		
Environment specification	Operating temperature: -20℃~55℃,operating humidity: 5%~95% Storage temperature: -20℃~75℃,storage humidity: 5%~95%		


SP5200-8PGE1GE1GF

8-Port PoE Switch with 1 1000M RJ45 and 1 Gigabit SFP Uplink

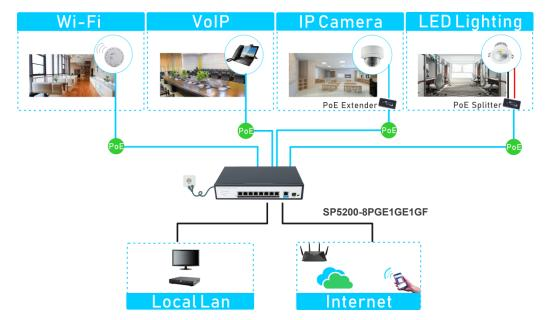
Interfaces



Structure Diagrams



Applications



Ordering Information		
SP5200-8PGE1GE1GF	8 Ports 10/100/1000Mbps PoE switch with 1 1000M RJ45 and 1 Gigabit SFP Uplink,	
	6KV surge protection,120W,IEEE802.3af/at	

5F,Block5,GuangmingGu Industrial Park,Matian Villiage,Guangming Disitrict,Shenzhen,China