

# 2-Port 10/100/1000Mbps

Industrial Switch with 2 SFP









### **Key Features:**

**Ports:** Provide 2\*10/100/1000Mbps Ethernet ports with 2\* 1000Mbps SFP **Self-adaption:** RJ45 port supports 10/100/1000Mbps Auto MDI/MDIX

Industrial Installation: Din Rail mounting installation

Wide Application: Designed for Railway, traffic etc some Industrial environment

Surge protection: Protect the device from lighting surges and others electrical hazards

Working Temperature: -40 to 85 degrees operating temperature

Considerate Design: IP40 Industrial enclosure

Easy to use: Plug and play, No configuration required

### **Environmentally Hardened Design**

With the **IP40** metal industrial case which provides a high level of immunity against electromagnetic interference and heavy electrical surges,Being able to operate under the temperature range from **-40 to 85 degrees C**, the IES7310-2GE2GF-DC can be placed in almost any difficult environment.





Surge Protection Design

provides contact discharge of ±8KV DC and air discharge of ±15KV DC for Ethernet ESD protection. It also supports ±6KV surge immunity to improve product stability and protects users' networks from devastating ESD attacks, making sure the flow of operation does not fluctuate.





### Dual Power input for High Availability Network

Featureing a strong dual power input system with wide-ranging voltages (12V~54V DC) incorporated into customer's automation network to enhance system reliability and uptime which make the installation more flexible and convenient.



### Gigabit SFP Uplink Port

With two SFP module slot available, the SFP uplink port is ideal for connecting the switch to the network's backbone, providing more than enough bandwidth and stability for ultra high speed data transferring, Beside the SFP can transmitte the date with Max 100Km distance with more economic solution

# 2-Port 10/100/1000Mbps Industrial Switch with 2 SFP

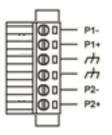
# **Technical Datasheet**

	1505010 005005 00	
Model	IES7310-2GE2GF-DC	
Hardware Specifications		
ports	2* 10/100/1000BASE-T RJ45 auto-MDI/MDI-X ports	
	2* 1000Mbps SFP Slot	
Connector	Removable 6-pin terminal block Pin 1/2 for Power 1; Pin 3/4 for PG, Pin 5/6 for Power 2	
LED District	Power Indicator: PWR(green).Network Indicator: Link(yellow) SFP: Green	
LED Display		ellow) SFP: Green
Power requirements	12~54V DC	
Power Consumption	Less than 5 Watts	
Power Protection	Reverse protection; Over voltage protection, Over current protection  DIN-rail kit and wall-mount kit	
Installation Switch Performance		10Chpa
	Backplane bandwidth	10Gbps
	Packet forwarding rate	5.96Mpps
	MAC address	4k
	Flow control Back pressure for half duple. IEEE	802.3x pause frame for full duplex
Enclosure	IP40 Metal case	
ESD Protection	6KV ESD	
Dimension(W x D x H)	30 x 90 x 130mm (1.18in x 3.54in x5.12in )	
Weight	<0.55Kg	
Standards Conformance		
Network standard	IEEE 802.3 10Base-T	
	IEEE 802.3u 100Base-Tx	
	IEEE 802.3ab 1000Base-T	
	IEEE 802.3x Full-Duplex Flow Control	
	IEEE 802.3z 1000Base-X	
	FCC CFR47 Part 15, EN55022/CISPR22, Class A	
	EMC.	
	EMS: IEC61000-4-2 (ESD): +8k\/ (contact) +15k\/ (air)	
	IEC61000-4-2 (ESD): ±8kV (contact), ±15kV (air)	
	IEC61000-4-2 (ESD): ±8kV (contact), ±15kV (air) IEC61000-4-3 (RS): 10V/m (80MHz-2GHz)	<i>J</i>
Stability Testing	IEC61000-4-2 (ESD): ±8kV (contact), ±15kV (air) IEC61000-4-3 (RS): 10V/m (80MHz-2GHz) IEC61000-4-4 (EFT): Power Port: ±4kV; Data Port: ±2kV	
Stability Testing	IEC61000-4-2 (ESD): ±8kV (contact), ±15kV (air) IEC61000-4-3 (RS): 10V/m (80MHz-2GHz) IEC61000-4-4 (EFT): Power Port: ±4kV; Data Port: ±2kV/IEC61000-4-5 (Surge): Power Port: ±2kV/DM, ±4kV/CM	; Data Port: ±2kV
Stability Testing	IEC61000-4-2 (ESD): ±8kV (contact), ±15kV (air) IEC61000-4-3 (RS): 10V/m (80MHz-2GHz) IEC61000-4-4 (EFT): Power Port: ±4kV; Data Port: ±2kV	; Data Port: ±2kV 80MHz)
Stability Testing	IEC61000-4-2 (ESD): ±8kV (contact), ±15kV (air) IEC61000-4-3 (RS): 10V/m (80MHz-2GHz) IEC61000-4-4 (EFT): Power Port: ±4kV; Data Port: ±2kV IEC61000-4-5 (Surge): Power Port: ±2kV/DM, ±4kV/CM IEC61000-4-6 (CS): 3V (10kHz-150kHz); 10V (150kHz-	; Data Port: ±2kV 80MHz)
Stability Testing	IEC61000-4-2 (ESD): ±8kV (contact), ±15kV (air) IEC61000-4-3 (RS): 10V/m (80MHz-2GHz) IEC61000-4-4 (EFT): Power Port: ±4kV; Data Port: ±2kV IEC61000-4-5 (Surge): Power Port: ±2kV/DM, ±4kV/CM IEC61000-4-6 (CS): 3V (10kHz-150kHz); 10V (150kHz-IEC61000-4-16 (Common mode conduction): 30V (cont	; Data Port: ±2kV 80MHz)
Stability Testing	IEC61000-4-2 (ESD): ±8kV (contact), ±15kV (air) IEC61000-4-3 (RS): 10V/m (80MHz-2GHz) IEC61000-4-4 (EFT): Power Port: ±4kV; Data Port: ±2kV IEC61000-4-5 (Surge): Power Port: ±2kV/DM, ±4kV/CM IEC61000-4-6 (CS): 3V (10kHz-150kHz); 10V (150kHz-IEC61000-4-16 (Common mode conduction): 30V (contact) IEC 60068-2-32 (free fall)	; Data Port: ±2kV 80MHz)
Stability Testing  Environment	IEC61000-4-2 (ESD): ±8kV (contact), ±15kV (air) IEC61000-4-3 (RS): 10V/m (80MHz-2GHz) IEC61000-4-4 (EFT): Power Port: ±4kV; Data Port: ±2kV IEC61000-4-5 (Surge): Power Port: ±2kV/DM, ±4kV/CM IEC61000-4-6 (CS): 3V (10kHz-150kHz); 10V (150kHz-IEC61000-4-16 (Common mode conduction): 30V (cont IEC 60068-2-32 (free fall) IEC 60068-2-27 (shock)	; Data Port: ±2kV 80MHz)
Environment	IEC61000-4-2 (ESD): ±8kV (contact), ±15kV (air) IEC61000-4-3 (RS): 10V/m (80MHz-2GHz) IEC61000-4-4 (EFT): Power Port: ±4kV; Data Port: ±2kV IEC61000-4-5 (Surge): Power Port: ±2kV/DM, ±4kV/CM IEC61000-4-6 (CS): 3V (10kHz-150kHz); 10V (150kHz-IEC61000-4-16 (Common mode conduction): 30V (cont IEC 60068-2-32 (free fall) IEC 60068-2-27 (shock)	; Data Port: ±2kV 80MHz) .), 300V (1s)
	IEC61000-4-2 (ESD): ±8kV (contact), ±15kV (air) IEC61000-4-3 (RS): 10V/m (80MHz-2GHz) IEC61000-4-4 (EFT): Power Port: ±4kV; Data Port: ±2kV IEC61000-4-5 (Surge): Power Port: ±2kV/DM, ±4kV/CM IEC61000-4-6 (CS): 3V (10kHz-150kHz); 10V (150kHz-IEC61000-4-16 (Common mode conduction): 30V (cont IEC 60068-2-32 (free fall) IEC 60068-2-27 (shock) IEC 60068-2-6 (vibration)	; Data Port: ±2kV 80MHz) .), 300V (1s) y: 5%~95%
Environment	IEC61000-4-2 (ESD): ±8kV (contact), ±15kV (air) IEC61000-4-3 (RS): 10V/m (80MHz-2GHz) IEC61000-4-4 (EFT): Power Port: ±4kV; Data Port: ±2kV IEC61000-4-5 (Surge): Power Port: ±2kV/DM, ±4kV/CM IEC61000-4-6 (CS): 3V (10kHz-150kHz); 10V (150kHz-IEC61000-4-16 (Common mode conduction): 30V (cont IEC 60068-2-32 (free fall) IEC 60068-2-27 (shock) IEC 60068-2-6 (vibration)	; Data Port: ±2kV 80MHz) .), 300V (1s) y: 5%~95%

### 2-Port 10/100/1000Mbps Industrial Switch with 2 SFP

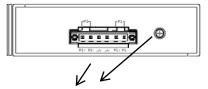
### **Installation Models**

#### **Power Terminal**



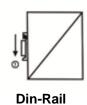
- 6-pin 3.81mm-spacing plug-in terminal
- ▶ 12V-54VDC wide voltage input
- ◆ P1&P2 dual power input
- Reverse protection

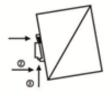
### **Earth Protection**



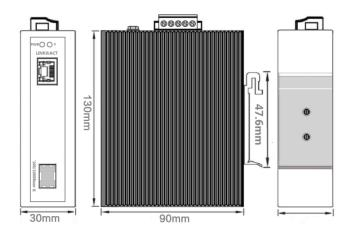
Ground terminal or screw



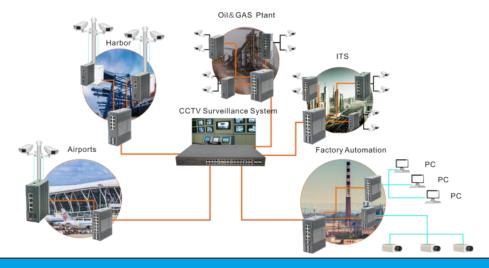




**Mechanical Drawing** 



# **Applications**



### Ordering Information

IES7310-2G2GF-DC

2 Ports 10/100/1000Mbps Industrial Fiber converter With 2 SFP slot