

16-Port 10/100Mbps PoE Switch with 2 1000M Uplink and 1 SFP









### **Key Features:**

Ports: Provide 16\*10/100Mbps PoE ports and 2 \*1000Mbps Uplink and 1\*1000Mbps SFP port

**PoE Standard:** IEEE802.3af/at Power over Ethernet (PoE) Compliant **Total Power:** Total power budget of 200W and 30W for all singe PoE ports

**Self-adaption:** RJ45 port supports 10/100Mbps Auto MDI/MDIX **Extend Mode:** Extend PoE up to 250m on one single cable

Wide Application: Designed for Wifi AP and IP Security camera. VoIP etc

Surge protection: Protect the device from lighting surges and others electrical hazards

Considerate Design: Exquisite compact size with fanless design

Easy to use: Plug and play, No configuration required

#### Versatile PoE Port

Featuring 16\* 10/100Mbps PoE ports which support IEEE802.3af/at standard and 2 \* 1000Mbps Uplink and 1 SFP ports. the Benchu Group PoE switch provides Maximun power budget of 200W and 30W for single PoE ports sepectively, allowing users to have several different Networking products configured



### Surge Protection Design

Reaching 6KV surge protection, the PoE ports owns the capacity to keep the PoE Switch from lightning strikes and other electrical surges, offering reliable performance even in some harsh environments.





#### Flexible Extend Mode

With the extend mode, the PoE Switch Series is able to offer more flexible choices for long range transmission, extending the distance up to 250m, which is greatly helpful to bring better user experience.



### Gigabit SFP Uplink Port

With SFP module slot available, the SFP uplink port is ideal for connecting the switch to the network's backbone, providing more than enough bandwidth and stability for ultra high speed data transferring, Beside the SFP can transmitte the date with Max 100Km distance with more economic solution

# SP5200-16PFE2GE1GF

16-Port PoE Switch with 2 Gigabit Uplink and 1 SFP

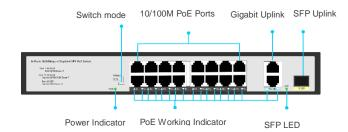
## **Technical Datasheet**

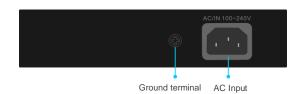
Model	SP5200-16PFE2GE1GF	
Hardware Specifications		
Connector	16 10/100BASE-T RJ45 auto MDI/MDIX ports 2 10/100/1000BASE-T RJ45 auto MDI/MDIX ports 1 1000 Base-X SFP Slots	
PoE Port	16 10/100Mbps POE PSE port	
SFP	Singe fiber/Dual fiber supported. Distance vary the module	
Thermal Fan	Fanless Design	
LED indicators	Power Indicator: PWR(green).  Network Indicator: Link(yellow)  PoE Working Indicator: PoE(green)	
Switch Architecture	Store and Forward	
Transmission model	IEEE802.3X full-duplex and Backpressure half-duplex	
	Backplane bandwidth	9.2Gbps
Switch Performance	Packet forwarding rate	6.85Mpps
	MAC address	4k
Power requirement	AC100-240V 50/60Hz	
ESD Protection	6KV ESD	
Dimension(WxDxH)	310mm x 180mm x 44.5mm(12.2in x 7.09in x 1.75in)	
Weight	2kg	
Power over Ethernet (PoE) Spec	ifications	
Network standard	IEEE802.3i 10 BASE-T IEEE802.3u 100 BASE-TX IEEE802.3x Flow Control IEEE802.3af Power over Ethernet IEEE802.3at Power over Ethernet IEEE802.3az EEE	
PoE Standard	IEEE 802.3af Power over Ethernet/PSE IEEE 802.3at Power over Ethernet Plus/PSE	
PoE Supply Type	1/2(+), 3/6(-) End-span	
PoE Power Output	Per Port 52V DC, 300mA. max. 15.4 watts (IEEE 802.3af) Per Port 52V DC, 600mA. max. 30 watts (IEEE 802.3at)	
PoE Power budget	200W	
Environment		
Safety	FCC Part15 Class A,CE.RoHs	
Environment specification	Operating temperature: $-20^{\circ}\text{C} \sim 55^{\circ}\text{C}$ , operating humidity: $5\% \sim 95\%$ Storage temperature: $-40^{\circ}\text{C} \sim 75^{\circ}\text{C}$ , storage humidity: $5\% \sim 95\%$	
Environment opcompation	Storage temperature: -40°C~75°C, storage humidity: 5	5%~95%

## SP5200-16PFE2GE1GF


16-Port PoE Switch with 2 Gigabit Uplink and 1 SFP

### Interfaces

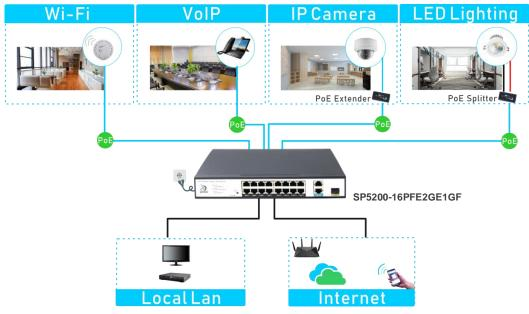




## **Structure Diagrams**



## **Applications**



Ordering Information		
SP5200-16PFE2GE1GF	16 Ports 10/100Mbps PoE switch with 2 Gigabit Uplink and 1 SFP,6KV	
	surge protection,IEEE802.3af/at	