

4-Port 10/100/1000M PoE Switch with 2 SFP Uplink









Key Features:

Ports: Provide 4*10/1000Mbps PoE ports and 2 *1000Mbps SFP Uplink
PoE Standard: IEEE802.3af/at Power over Ethernet (PoE) Compliant
Total Power: Total power budget of 65W and 30W for all singe PoE ports
Self-adaption: RJ45 port supports 10/100/1000Mbps Auto MDI/MDIX

Extend Mode: Extend PoE up to 250m on one single cable

Wide Application: Designed for Wifi AP and IP Security camera. VoIP etc

Surge protection: Protect the device from lighting surges and others electrical hazards

Considerate Design: Exquisite compact size with fanless design

Easy to use: Plug and play, No configuration required

Versatile PoE Port

Featuring 4* 10/100/1000Mbps PoE ports which support IEEE802.3af/at standard and 2 * 1000Mbps SFP Uplink ports. the Benchu Group PoE switch provides Maximun power budget of 65W and 30W for single PoE ports sepectively, allowing users to have several different Networking products configured



Surge Protection Design

Reaching 6KV surge protection, the PoE ports owns the capacity to keep the PoE Switch from lightning strikes and other electrical surges, offering reliable performance even in some harsh environments.





Flexible Extend Mode

With the extend mode, the PoE Switch Series is able to offer more flexible choices for long range transmission, extending the distance up to 250m, which is greatly helpful to bring better user experience.



Gigabit SFP Uplink Port

With two SFP module slot available, the SFP uplink port is ideal for connecting the switch to the network's backbone, providing more than enough bandwidth and stability for ultra high speed data transferring, Beside the SFP can transmitte the date with Max 100Km distance with more economic solution

SP5200-4PGE2GF

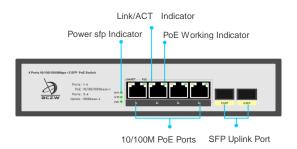
4-Port Gigabit PoE Switch with 2 SFP Uplink

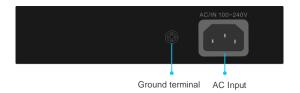
Technical Datasheet

Model	SP5200-4PGE2GF		
Hardware Specifications			
Connector	4 10/100/1000BASE-T RJ45 auto MDI/MDIX ports 2 1000 Base-X SFP Slots		
PoE Port	4 10/100/1000Mbps POE PSE port		
SFP	Singe fiber/Dual fiber supported. Distance vary the module		
Thermal Fan	Fanless Design		
LED indicators	Power Indicator: PWR(green). Network Indicator: Link(yellow) PoE Working Indicator: PoE(green) SFP indicator: ON/OFF		
Switch Architecture	Store and Forward		
Transmission model	IEEE802.3X full-duplex and Backpressure half-duplex		
Switch Performance	Backplane bandwidth	12Gbps	
	Packet forwarding rate	8.93Mpps	
	MAC address	8k	
Power requirement	AC100-240V 50/60Hz DC52V/1.25A		
ESD Protection	6KV ESD		
Dimension(WxDxH)	202mm x 104mm x 44.5mm(7.95in x 4.09in x 1.75in)		
Weight	0.72Kg		
Power over Ethernet (PoE) Specifications			
Network standard	IEEE802.3i 10 BASE-T IEEE802.3u 100 BASE-TX IEEE802.3x Flow Control IEEE802.3af Power over Ethernet IEEE802.3at Power over Ethernet IEEE802.3az EEE		
PoE Standard	IEEE 802.3af Power over Ethernet/PSE IEEE 802.3at Power over Ethernet Plus/PSE		
PoE Supply Type	1/2(+), 3/6(-) End-span		
PoE Power Output	Per Port 52V DC, 300mA. max. 15.4 watts (IEEE 802.3af) Per Port 52V DC, 600mA. max. 30 watts (IEEE 802.3at)		
PoE Power budget	65W		
Environment			
Environment specification	Operating temperature: -20° C -55° C, operating humidity: 5% - 95% Storage temperature: -40° C -75° C, storage humidity: 5% - 95%		
Safety	FCC Part15 Class A,CE.RoHs		


4-Port Gigabit PoE Switch with 2 SFP Uplink

Interfaces

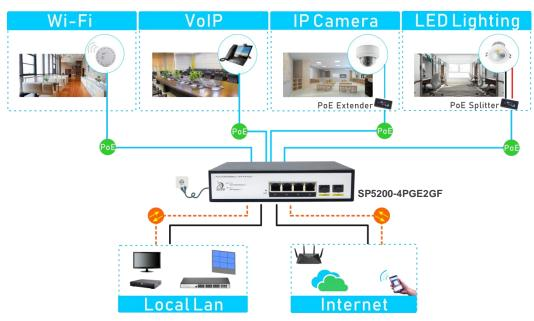




Structure Diagrams



Applications



Ordering Information	
SP5200-4PGE2GF	4 Ports 10/100/1000Mbps PoE swtich with 2 SFP,6KV surge protection,IEEE802.3af/at